SOX2 antibody

Cat. No. GTX32891

Host	Rabbit
Clonality	Polyclonal
lsotype	lgG
Applications	WB, ICC/IF, IHC-P, IP
Reactivity	Human, Mouse, Rat

Applications

Application Note

*Optimal dilutions/concentrations should be determined by the researcher.

Suggested dilution	Recommended dilution	
WB	1:500 - 1:2000	
ICC/IF	1:50 - 1:200	
IHC-P	1:50 - 1:200	
IP	1:50 - 1:200	

Package 100 μl

Not tested in other applications.

Calculated MW

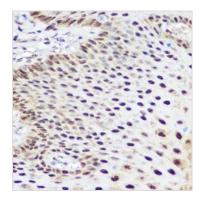
34 kDa. (<u>Note</u>)

Properties	
Form	Liquid
Buffer	PBS, 50% Glycerol
Preservative	0.02% Sodium azide
Storage	Store as concentrated solution. Centrifuge briefly prior to opening vial. For short-term storage (1-2 weeks), store at 4°C. For long-term storage, aliquot and store at -20°C or below. Avoid multiple freeze-thaw cycles.
Concentration	Batch dependent (Please refer to the vial label for the specific concentration.)
Immunogen	Recombinant fusion protein containing a sequence corresponding to amino acids 1-140 of human SOX2 (NP_003097.1).
Purification	Purified by affinity chromatography
Conjugation	Unconjugated
Note	For laboratory research use only. Not for any clinical, therapeutic, or diagnostic use in humans or animals. Not for animal or human consumption.
	Purchasers shall not, and agree not to enable third parties to, analyze, copy, reverse engineer or otherwise attempt to determine the structure or sequence of the product.



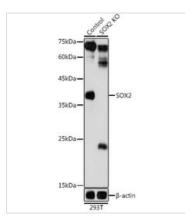
For full product information, images and publications, please visit our <u>website</u>.

DATA IMAGES



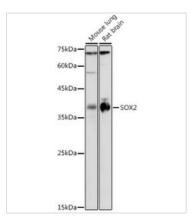
GTX32891 IHC-P Image

IHC-P analysis of human esophageal tissue using GTX32891 SOX2 antibody. Dilution : 1:100



GTX32891 WB Image

WB analysis of normal (control) and knockout (KO) 293T cell lysate using GTX32891 SOX2 antibody. Dilution : 1:1000 Loading : 25µg per lane



GTX32891 WB Image

WB analysis of various sample lysates using GTX32891 SOX2 antibody. Dilution : 1:1000 Loading : $25\mu g$ per lane



For full product information, images and publications, please visit our <u>website</u>.